


FortiGate FortiWiFi 80F Series

FG-80F, FG-80F-POE, FG-80F-Bypass, FG-81F, FG-81F-POE, FWF-81F-2R-POE, FWF-81F-2R-3G4G-POE, FWF-80F/81F-2R, and FWF-80F/81F-2R-3G4G-DSL



Highlights

Gartner Magic Quadrant

Leader for both Network Firewalls and SD-WAN.

Security-Driven

Networking with FortiOS delivers converged networking and security.

Unparalleled Performance

with Fortinet's patented SoC processors.

Enterprise Security

with consolidated AI / ML-powered FortiGuard Services.

Simplified Operations

with centralized management for networking and security, automation, deep analytics, and self-healing.

Converged Next-Generation Firewall (NGFW) and SD-WAN

The FortiGate Next-Generation Firewall 80F series is ideal for building security-driven networks at distributed enterprise sites and transforming WAN architecture at any scale.

With a rich set of Al/ML-based FortiGuard security services and our integrated Security Fabric platform, the FortiGate FortiWiFi 80F series delivers coordinated, automated, end-to-end threat protection across all use cases.

FortiGate has the industry's first integrated SD-WAN and zero-trust network access (ZTNA) enforcement within an NGFW solution and is powered by one OS. FortiGate 80F automatically controls, verifies, and facilitates user access to applications, delivering consistency with a seamless and optimized user experience.

IPS	NGFW	Threat Protection	Interfaces
1.4 Gbps	1 Gbps	900 Mbps	Multiple GE RJ45 Variants with PoE, DSL, 3G4G, WiFi and/or storage



Available in



Appliance



Virtual



Hosted



Cloud



Container

FortiOS Everywhere

FortiOS, Fortinet's advanced operating system

FortiOS enables the convergence of high performing networking and security across the Fortinet Security Fabric. Because it can be deployed anywhere, it delivers consistent and context-aware security posture across network, endpoint, and multi-cloud environments.

FortiOS powers all FortiGate deployments whether a physical or virtual device, as a container, or as a cloud service. This universal deployment model enables the consolidation of many technologies and use cases into organically built best-of-breed capabilities, unified operating system, and ultra-scalability. The solution allows organizations to protect all edges, simplify operations, and run their business without compromising performance or protection.

FortiOS dramatically expands the Fortinet Security Fabric's ability to deliver advanced AI/ML-powered services, inline advanced sandbox detection, integrated ZTNA enforcement, and more. It provides protection across hybrid deployment models for hardware, software, and Software-as-a-Service with SASE.

FortiOS expands visibility and control, ensures the consistent deployment and enforcement of a simplified, single policy and management framework. Its security policies enable centralized management across large-scale networks with the following key attributes:

- Interactive drill-down and topology viewers that display real-time status
- On-click remediation that provides accurate and quick protection against threats and abuses
- Unique threat score system correlates weighted threats with users to prioritize investigations



Intuitive easy to use view into the network and endpoint vulnerabilities



Visibility with FOS Application Signatures

FortiConverter Service

FortiConverter Service provides hassle-free migration to help organizations transition from a wide range of legacy firewalls to FortiGate Next-Generation Firewalls quickly and easily. The service eliminates errors and redundancy by employing best practices with advanced methodologies and automated processes. Organizations can accelerate their network protection with the latest FortiOS technology.





FortiGuard Services

FortiGuard AI-Powered Security

FortiGuard's rich suite of security services counter threats in real time using Al-powered, coordinated protection designed by FortiGuard Labs security threat researchers, engineers, and forensic specialists.

Web Security

Advanced cloud-delivered URL, DNS (Domain Name System), and Video Filtering providing complete protection for phishing and other web born attacks while meeting compliance.

Additionally, its dynamic inline CASB (Cloud Access Security Broker) service is focused on securing business SaaS data, while inline ZTNA traffic inspection and ZTNA posture check provide per-sessions access control to applications. It also integrates with the FortiClient Fabric Agent to extend protection to remote and mobile users.

Content Security

Advanced content security technologies enable the detection and prevention of known and unknown threats and file-based attack tactics in real-time. With capabilities like CPRL (Compact Pattern Recognition Language), AV, inline Sandbox, and lateral movement protection make it a complete solution to address ransomware, malware, and credential-based attacks.

Device Security

Advanced security technologies are optimized to monitor and protect IT, IIoT, and OT (Operational Technology) devices against vulnerability and device-based attack tactics. Its validated near-real-time IPS intelligence detects, and blocks known and zero-day threats, provides deep visibility and control into ICS/OT/SCADA protocols, and provides automated discovery, segmentation, and pattern identification-based policies.

Advanced Tools for SOC/NOC

Advanced NOC and SOC management tools attached to your NGFW provide simplified and faster time-to-activation.

SOC-as-a-Service

Includes tier-one hunting and automation, log location, 24×7 SOC analyst experts, managed firewall and endpoint functions, and alert triage.

Fabric Rating Security Best Practices

Includes supply chain virtual patching, up-to-date risk and vulnerability data to deliver quicker business decisions, and remediation for data breach situations.





Secure Any Edge at Any Scale

Powered by Security Processing Unit (SPU)

Traditional firewalls cannot protect against today's content- and connection-based threats because they rely on off-the-shelf hardware and general-purpose CPUs, causing a dangerous performance gap. Fortinet's custom SPU processors deliver the power you need—up to 520Gbps—to detect emerging threats and block malicious content while ensuring your network security solution does not become a performance bottleneck.

ASIC Advantage



Secure SD-WAN ASIC SOC4

- Combines a RISC-based CPU with Fortinet's proprietary Security Processing Unit (SPU) content and network processors for unmatched performance
- Delivers industry's fastest application identification and steering for efficient business operations
- Accelerates IPsec VPN performance for best user experience on direct internet access
- Enables best of breed NGFW Security and Deep SSL Inspection with high performance
- Extends security to access layer to enable SD-Branch transformation with accelerated and integrated switch and access point connectivity



FortiCare Services

Fortinet is dedicated to helping our customers succeed, and every year FortiCare Services help thousands of organizations get the most from our Fortinet Security Fabric solution. Our lifecycle portfolio offers Design, Deploy, Operate, Optimize, and Evolve services. Operate services offer device-level FortiCare Elite service with enhanced SLAs to meet our customer's operational and availability needs. In addition, our customized account-level services provide rapid incident resolution and offer proactive care to maximize the security and performance of Fortinet deployments.



Use Cases



Next Generation Firewall (NGFW)

- FortiGuard Labs' suite of Al-powered Security Services—natively integrated with your NGFW—secures web, content, and devices and protects networks from ransomware and sophisticated cyberattacks
- Real-time SSL inspection (including TLS 1.3) provides full visibility into users, devices, and applications across the attack surface
- Fortinet's patented SPU (Security Processing Unit) technology provides industry-leading high-performance protection



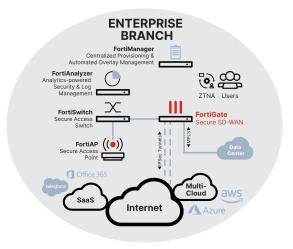
Secure SD-WAN

- FortiGate WAN Edge powered by one OS and unified security and management framework and systems transforms and secures WANs
- Delivers superior quality of experience and effective security posture for work-from-any where models, SD-Branch, and cloud-first WAN use cases
- Achieve operational efficiencies at any scale through automation, deep analytics, and self-healing



Universal ZTNA

- Control access to applications no matter where the user is and no matter where the application is hosted for universal application of access policies
- Provide extensive authentications, checks, and enforce policy prior to granting application access every time
- Agent-based access with FortiClient or agentless access via proxy portal for guest or BYOD

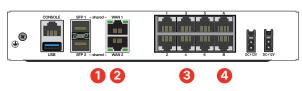




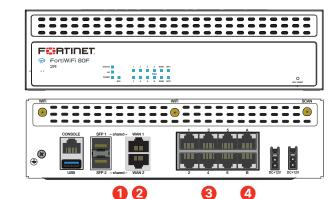
Hardware

FortiGate 80F/80F-Bypass/81F





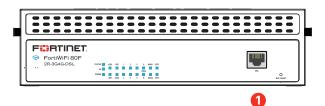
FortiGate 80F/81F-POE FortiWiFi 80F/81F-2R FortiWiFi 81F-2R-POE

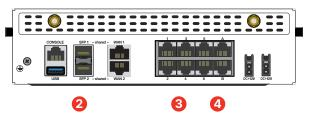


Interfaces

- 1. 2 x GE RJ45/SFP Shared Media Ports
- 2. 2 x WAN GE RJ45 Ports, FG-80F-Bypass model only: 1x Bypass GE RJ45 Port Pair (WAN1 and Port1, default configuration)
- 3. 6 x GE RJ45* Ports
- 4. 2 x GE RJ45* FortiLink Ports

FortiWiFi 80F/81F-2R-3G4G-DSL

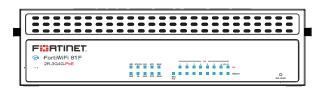


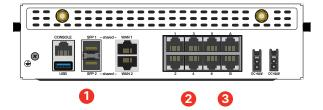


Interfaces

- 1. 1 x DSL Port (RJ11)
- 2. 2 x GE RJ45/SFP Shared Media Ports
- 3. 6 x GE RJ45 Ports
- 4. 2 x GE RJ45 FortiLink Ports

FortiWiFi 81F-2R-3G4G-POE





Interfaces

- 1. 2 x GE RJ45/SFP Shared Media Ports
- 2. 6 x GE RJ45 POE/+ Ports
- 3. 2 x GE RJ45 POE/+ FortiLink Ports



^{*} POE/+ ports for POE Variants

Specifications

	FG-80F	FG-81F	FG-80F-BYPASS	FG-80F-POE	FG-81F-POE
Interfaces and Modules					
GE RJ45/SFP Shared Media Pairs	2	2	2	2	2
GE RJ45 Internal Ports	6	6	6	_	_
GE RJ45 FortiLink Ports (Default)	2	2	2	_	_
GE RJ45 PoE/+ Ports	_	_	_	6	6
GE RJ45 PoE/+ FortiLink Ports (Default)	_	_	_	2	2
Bypass GE RJ45 Port Pair (WAN1 & Port1, default configuration)	-	_	Yes	_	-
Wireless Interface	_	_	_	_	_
USB Ports 3.0	1	1	1	1	1
Console (RJ45)	1	1	1	1	1
Internal Storage		1× 128 GB SSD			1× 128 GB SSD
Trusted Platform Module (TPM)	Yes	Yes	Yes	Yes	Yes
Bluetooth Low Energy (BLE)	Yes	Yes	Yes	Yes	Yes
System Performance — Enterprise Traffic Mix					
IPS Throughput ²			1.4 Gbps		
NGFW Throughput ^{2, 4}			1 Gbps		
Threat Protection Throughput 2,5		900 Mbps			
System Performance and Capacity					
IPv4 Firewall Throughput (1518 / 512 / 64 byte, UDP)	10 / 10 / 7 Gbps				
Firewall Latency (64 byte, UDP)			3.23 µs		
Firewall Throughput (Packet per Second)	10.5 Mpps				
Concurrent Sessions (TCP)	1.5 Million				
New Sessions/Second (TCP)	45 000				
Firewall Policies			5000		
IPsec VPN Throughput (512 byte)1			6.5 Gbps		
Gateway-to-Gateway IPsec VPN Tunnels			200		
Client-to-Gateway IPsec VPN Tunnels			2500		
SSL-VPN Throughput			950 Mbps		
Concurrent SSL-VPN Users (Recommended Maximum, Tunnel Mode)			200		
SSL Inspection Throughput (IPS, avg HTTPS) ³			715 Mbps		
SSL Inspection CPS (IPS, avg. HTTPS) ³			700		
SSL Inspection Concurrent Session (IPS, avg HTTPS) ³	100 000				
Application Control Throughput (HTTP 64K) ²	1.8 Gbps				
CAPWAP Throughput (HTTP 64K)	9 Gbps				
Virtual Domains (Default / Maximum)	10 / 10				
Maximum Number of FortiSwitches Supported		16			
Maximum Number of FortiAPs (Total /Tunnel)		96 / 48			
		500			

Note: All performance values are "up to" and vary depending on system configuration.



 $^{^{\}mbox{\tiny 1}}$ IPsec VPN performance test uses AES256-SHA256.

 $^{^{\}rm 2}$ IPS (Enterprise Mix), Application Control, NGFW and Threat Protection are measured with Logging enabled.

³ SSL Inspection performance values use an average of HTTPS sessions of different cipher suites.

 $^{^{\}rm 4}$ NGFW performance is measured with Firewall, IPS and Application Control enabled.

⁵ Threat Protection performance is measured with Firewall, IPS, Application Control and Malware Protection enabled.

Specifications

	FG-80F	FG-81F	FG-80F-BYPASS	FG-80F-POE	FG-81F-POE
Dimensions and Power					
Height x Width x Length (inches)	1.6 × 8.5 × 7.0	1.6 × 8.5 × 7.0	1.6 × 8.5 × 7.0	2.4 × 8.5 × 7.0	2.4 × 8.5 × 7.0
Height x Width x Length (mm)	40 × 216 × 178	40 × 216 × 178	40 × 216 × 178	60 × 216 × 178	60 × 216 × 178
Weight	2.4 lbs (1.1 kg)	2.4 lbs (1.1 kg)	2.6 lbs (1.2 kg)	3.1 lbs (1.4 kg)	3.1 lbs (1.4 kg)
Form Factor (supports EIA/non-EIA standards)		D	esktop/ Wall Mount/ Rack Tra	ay	
Operating Environment and Certifications					
Input Rating	12V DC, 3A (dual redundancy optional)	12V DC, 3A (dual redundancy optional)	12V DC, 3A (dual redundancy optional)	+54V DC, 3A (dual redundancy optional)	+54V DC, 3A (dual redundancy optional)
Power Required (Redundancy Optional)	Pov	vered by up to 2 External DC	Power Adapters (1 adapter ir	ncluded), 100-240V AC, 50/60) Hz
Maximum Current	115VAC/0.4A, 230VAC/0.2A	115VAC/0.4A, 230VAC/0.2A	115VAC/0.4A, 230VAC/0.2A	115VAC/2.2A, 230VAC/1.1A	115VAC/1.2A, 230VAC/0.6A
Total Available PoE Power Budget*	_	_	_	96W	96W
Power Consumption (Average / Maximum)	12.69 W / 15.51 W	13.5 W / 16.5 W	12.6 W / 15.4 W	96 W / 118 W	98 W / 137 W
Heat Dissipation	52.55 BTU/h	56.30 BTU/h	52.55 BTU/h	402.26 BTU/h	467.5 BTU/h
Operating Temperature			32°-104°F (0°-40°C)		
Storage Temperature			-31°-158°F (-35°-70°C)		
Humidity			10%-90% non-condensing		
Noise Level	Fanless 0 dBA	Fanless 0 dBA	Fanless 0 dBA	31.56 dBA	31.56 dBA
Operating Altitude			Up to 7400 ft (2250 m)		
Compliance	FCC, ICES, CE, RCM, VCCI, BSMI, UL/cUL, CB				
Certifications		ICSA Labs:	Firewall, IPsec, IPS, Antiviru	s, SSL-VPN	

^{*} Maximum loading on each PoE/+ port is 30 W (802.3at).



Specifications

	FORTIWIFI 80F-2R	FORTIWIFI 81F-2R	FORTIWIFI 81F-2R-POE	
Hardware Specifications				
GE RJ45/SFP Shared Media Pairs	2 2 2			
GE RJ45 Internal Ports	6	6	_	
GE RJ45 FortiLink Ports (Default)	2	2	_	
GE RJ45 PoE/+ Ports	_	_	6	
GE RJ45 PoE/+ FortiLink Ports (Default)	_	_	2	
Bypass GE RJ45 Port Pair WAN1 and Port1, default configuration)	_	_	_	
Nireless Interface	Dual WiFi Radio	(5 GHz, 2.4 GHz) 802.11a/b/g/n/ac/ax + 1	Scanning Radio	
Antenna Ports (SMA)	3	3	3	
JSB Ports 3.0	1	1	1	
Console (RJ45)	1	1	1	
nternal Storage	_	1× 128 GB SSD	1× 128 GB SSD	
Trusted Platform Module (TPM)	Yes	Yes	Yes	
Bluetooth Low Energy (BLE)	Yes	Yes	Yes	
Radio Specifications				
Multiple User (MU) MIMO		2×2		
Maximum Wi-Fi Speeds		574 Mbps @ 2.4 GHz, 1201 Mbps @ 5 GHz	<u> </u>	
Maximum Tx Power		23 dBm @ 2.4 GHz, 22 dBm @ 5 GHz		
Antenna Gain		4.5dBi @ 2.4Ghz, 5.5dBi @ 5GHz		
System Performance — Enterprise Traffic Mix		, , , , , , , , , , , , , , , , , , , ,		
PS Throughput ²	1.4 Gbps			
NGFW Throughput ^{2,4}	1 Gbps			
Fhreat Protection Throughput 2,5	900 Mbps			
System Performance	000 maga			
Firewall Throughput (1518 / 512 / 64 byte UDP packets)	10/10/7 Chas			
Firewall Latency (64 byte UDP packets)	10/10/7 Gbps			
Firewall Throughput (Packets Per Second)	3.23 µs			
Concurrent Sessions (TCP)	10.5 Mpps			
New Sessions/Second (TCP)		1.5 Million		
		45 000		
Firewall Policies		5000		
Psec VPN Throughput (512 byte) 1		6.5 Gbps		
Gateway-to-Gateway IPsec VPN Tunnels		200		
Client-to-Gateway IPsec VPN Tunnels		2500		
SSL-VPN Throughput Concurrent SSL-VPN Users Recommended Maximum, Tunnel Mode)	950 Mbps 200			
SSL Inspection Throughput (IPS, avg. HTTPS) ³	715 Mbps			
SSL Inspection CPS (IPS, avg. HTTPS) 3	715 Mbps 700			
SSL Inspection Concurrent Session (IPS, avg. HTTPS) ³	100 000			
Application Control Throughput (HTTP 64K) ²	1.8 Gbps			
CAPWAP Throughput (HTTP 64K)	9 Gbps			
/irtual Domains (Default / Maximum)	'			
· · · · · · · · · · · · · · · · · · ·	10 / 10			
Maximum Number of FortiSwitches Supported	16			
Maximum Number of FortiAPs (Total / Tunnel Mode) Maximum Number of FortiTokens		96 / 48		
	500 Active-Active, Active-Passive, Clustering			

Note: All performance values are "up to" and vary depending on system configuration.



¹ IPsec VPN performance test uses AES256-SHA256.

 $^{^{\}rm 2}$ IPS (Enterprise Mix), Application Control, NGFW and Threat Protection are measured with Logging enabled.

 $^{^{\}mbox{\scriptsize 3}}$ SSL Inspection performance values use an average of HTTPS sessions of different cipher suites.

 $^{^{\}rm 4}$ NGFW performance is measured with Firewall, IPS and Application Control enabled.

⁵ Threat Protection performance is measured with Firewall, IPS, Application Control and Malware Protection enabled.

Specifications

	FORTIWIFI 80F-2R	FORTIWIFI 81F-2R	FORTIWIFI 81F-2R-POE
Dimensions			
Height x Width x Length (inches)	2.4 × 8.5 × 7.0	2.4 × 8.5 × 7.0	$2.4 \times 8.5 \times 7.0$
Height x Width x Length (mm)	60 × 216 × 178	60 × 216 × 178	60 × 216 × 178
Weight	3.3 lbs (1.5 kg)	3.3 lbs (1.5 kg)	3.3 lbs (1.5 kg)
Form Factor		Desktop/ Wall Mount/ Rack Tray	
Operating Environment and Certification	ons		
Input Rating	12V DC, 5A (dual redundancy optional)	12V DC, 5A (dual redundancy optional)	+54V DC, 5A (dual redundancy optional
Power Required (Redundancy Optional)	Powered by up to 2 External DC Power Adapters (1 adapter included), 100–240V AC, 50/60 Hz		
Maximum Current	115VAC/0.42A, 230VAC/0.21A 115VAC/0.42A, 230VAC/0.28A 115VAC/0.9A		115VAC/0.9A, 230VAC/0.6A
Total Available PoE Power Budget*			96W
Power Consumption (Average / Maximum)	22.9 W / 27.9 W 24.79 W / 30.29 W 107.4 W / 1		107.4 W / 131.3 W
Heat Dissipation	95.26 BTU/h 103.29 BTU/h 441.4 BTU/h		441.4 BTU/h
Operating Temperature		32°-104°F (0°-40°C)	
Storage Temperature	-31°-158°F (-35°-70°C)		
Humidity	10%–90% non-condensing		
Noise Level	24.14 dBA	24.14 dBA	31.56 dBA
Operating Altitude	Up to 7400 ft (2250 m)		
Compliance	FCC, ICES, CE, RCM, VCCI, BSMI, UL/cUL, CB		
Certifications	ICSA Labs: Firewall, IPsec, IPS, Antivirus, SSL-VPN		

^{*} Maximum loading on each PoE/+ port is 30 W (802.3at).



Specifications

	FWF-80F-2R-3G4G-DSL	FWF-81F-2R-3G4G-DSL	FWF-81F-2R-3G4G-POE
Interfaces and Modules			
GE RJ45/SFP Shared Media Pairs	2	2	2
GE RJ45 Internal Ports	6	6	-
GE RJ45 FortiLink Ports (Default)	2	2	_
GE RJ45 POE/+ Ports	_	_	6
GE RJ45 POE/+ FortiLink Ports (Default)	_	_	2
DSL RJ11 Port	1	1	
Cellular Modem		3G4G / LTE	
Wireless Interface	Single Radio (2.4GHz/5GHz), 802.11a/b/g/n/ac-W2 Dual WiFi Radio (5 GHz, 2.4 GHz) 802.11a/b/g/n/ac/ax + 1 Scanning Radio	Dual WiFi Radio (5 GHz, 2.4 GHz) 802.11a/b/g/n/ac/ax + 1 Scanning Radio	Dual WiFi Radio (5 GHz, 2.4 GHz 802.11a/b/g/n/ac/ax + 1 Scanning Radio
Antenna Ports (SMA)		6	
USB Ports		1	
Console Port (RJ45)		1	
SIM Slots (Nano SIM)		2	
Internal Storage		128 GB	128 GB
Trusted Platform Module (TPM)	Yes	Yes	Yes
Bluetooth Low Energy (BLE)	Yes	Yes	Yes
System Performance — Enterprise Traffic Mix			
PS Throughput ²		1 Gbps	
NGFW Throughput ^{2, 4}		800 Mbps	
Threat Protection Throughput ^{2,5}		600 Mbps	
System Performance and Capacity			
IPv4 Firewall Throughput (1518 / 512 / 64 byte, UDP)		5 / 5 / 5 Gbps	
Firewall Latency (64 byte, UDP)		2.97 μs	
Firewall Throughput (Packet per Second)		7.5 Mpps	
Concurrent Sessions (TCP)		700 000	
New Sessions/Second (TCP)		35 000	
Firewall Policies		5 000	
IPsec VPN Throughput (512 byte) 1		4.4 Gbps	
Gateway-to-Gateway IPsec VPN Tunnels		200	
Client-to-Gateway IPsec VPN Tunnels		250	
SSL-VPN Throughput		490 Mbps	
Concurrent SSL-VPN Users (Recommended Maximum, Tunnel Mode)		200	
SSL Inspection Throughput (IPS, avg. HTTPS) ³		310 Mbps	
SSL Inspection CPS (IPS, avg. HTTPS) ³		320	
SSL Inspection Concurrent Session (IPS, avg. HTTPS) ³		55 000	
Application Control Throughput (HTTP 64K) ²		990 Mbps	
CAPWAP Throughput (HTTP 64K)		3.5 Gbps	
Virtual Domains (Default / Maximum)		10 / 10	
Maximum Number of FortiSwitches Supported		8	
Maximum Number of FortiAPs (Total / Tunnel)		16 / 8	
Maximum Number of FortiTokens		500	
High Availability Configurations		Active-Active, Active-Passive, Clustering	

Note: All performance values are "up to" and vary depending on system configuration.



¹ IPsec VPN performance test uses AES256-SHA256.

 $^{^{\}rm 2}$ IPS (Enterprise Mix), Application Control, NGFW and Threat Protection are measured with Logging enabled.

 $^{^{\}rm 3}$ SSL Inspection performance values use an average of HTTPS sessions of different cipher suites.

 $^{^{\}rm 4}$ NGFW performance is measured with Firewall, IPS and Application Control enabled.

⁵ Threat Protection performance is measured with Firewall, IPS, Application Control and Malware Protection enabled.

Specifications

	FWF-80F-2R-3G4G-DSL	FWF-81F-2R-3G4G-DSL	FWF-81F-2R-3G4G-POE		
Dimensions and Power					
leight x Width x Length (inches)	2.4 × 8.5 × 7.0	2.4 × 8.5 × 7.0	2.4 × 8.5 × 7.0		
leight x Width x Length (mm)	60 × 216 × 178	60 × 216 × 178	60 × 216 × 178		
Veight	3.5 lbs (1.6 kg)	3.5 lbs (1.6 kg)	3.5 lbs (1.6 kg)		
orm Factor (supports EIA/non-EIA standards)		Desktop / Wallmount (optional)			
nput Rating	12V DC, 5A	12V DC, 5A	54V DC, 2.78A		
Power Required (Redundancy Optional)	Powered by up to two exte	ernal DC power adapters (one adapter included), 100-240V AC, 50/60 Hz		
Current (Maximum)	115Vac/0.9A, 230Vac/0.6A	115Vac/0.9A, 230Vac/0.6A	115Vac/0.9A, 230Vac/0.6A		
otal Available PoE Power Budget*	_	_	96W		
ower Consumption (Average / Maximum)	28.07 W / 34.31 W	29.2 W / 35.6 W	109.3 W / 133.6 W		
leat Dissipation	117.0 BTU/h	121.5 BTU/h	455.6 BTU/h		
perating Environment and Certifications					
perating Temperature		32°-104°F (0°-40°C)			
torage Temperature		-31°-158°F (-35°-70°C)			
lumidity	20%-90% non-condensing	20%-90% non-condensing	20%-90% non-condensing		
loise Level	24.14 dBA	24.14 dBA	31.56 dBA		
perating Altitude		Up to 7400 ft (2250 m)			
ompliance		FCC, ICES, CE, RCM, VCCI, BSMI, UL/cUL, CB			
ertifications	IC	CSA Labs: Firewall, IPsec, IPS, Antivirus, SSL-VP	N		
adio Specifications					
fultiple (MU) MIMO		3×3			
laximum Wi-Fi Speeds	1300 Mbps @ 5 GHz, 450 Mbps @ 2.4 GHz				
Maximum Tx Power		20 dBm			
Intenna Gain					
	3.5 dBi @ 5 GHz, 5 dBi @ 2.4 GHz				
8G4G Modem					
egions Supported	All Regions				
Modem Model	Sierra Wireless EM7565 (2 SIM Slots, Active/Passive)				
TE Category	CAT-12				
TE Bands	B1, B2, B3, B4, B5, B7, B8, B9, B	:12, B13, B18, B19, B20, B26, B28, B29, B30, B3	2, B41, B42, B43, B46, B48, B66		
JMTS/HSPA+		B1, B2, B4, B5, B6, B8, B9, B19			
VCDMA		_			
CDMA 1xRTT/EV-DO Rev A					
GSM/GPRS/EDGE					
Module Certifications		FCC, ICES, CE, RCM, VCCI, BSMI, UL/cUL, CB			
Diversity		Yes			
МІМО		Yes			
NSS Bias		Yes			
DSL Modem - Supported Mode					
/DSL2	\odot	\odot	N/A		
ADSL2	\bigcirc	\odot	N/A		
DSL2+	\bigcirc	\odot	N/A		
S.DMT	\bigcirc	\odot	N/A		
1.143	\bigcirc	\odot	N/A		
G.Lite	\odot	\odot	N/A		
DSL Modem - Supported Type					
Annex A	\odot	\odot	N/A		
Annex I	\odot	\odot	N/A		
Annex A/L	\odot	\odot	N/A		
Annex M	<u></u>	∅	N/A		
Annex A/I/J/L/M	\odot	\odot	N/A		

^{*} Maximum loading on each PoE/+ port is 30 W (802.3at).



SUBSCRIPTIONS

				Bundles		
Service Category	Service Offering	A-la-carte	Enterprise Protection	SMB Protection	Unified Threat Protection	Advanced Threat Protection
Security Services	FortiGuard IPS Service	•	•	•	•	•
	FortiGuard Anti-Malware Protection (AMP) — Antivirus, Mobile Malware, Botnet, CDR, Virus Outbreak Protection and FortiSandbox Cloud Service	•	•	•	•	•
	FortiGuard Web Security — URL and web content, Video and Secure DNS Filtering	•	•	•	•	
	FortiGuard Anti-Spam		•	•	•	
	FortiGuard IoT Detection Service	•	•			
	FortiGuard Industrial Security Service	•	•			
	FortiCloud Al-based Inline Sandbox Service ¹	•				
NOC Services	FortiGate Cloud (SMB Logging + Cloud Management)	•		•		
	FortiGuard Security Fabric Rating and Compliance Monitoring Service	•	•			
	FortiConverter Service	•	•			
	FortiGuard SD-WAN Underlay Bandwidth and Quality Monitoring Service	•				
SOC Services	FortiAnalyzer Cloud	•				
	FortiAnalyzer Cloud with SOCaaS	•				
Hardware and Software Support	FortiCare Essentials	•				
	FortiCare Premium	•	•	•	•	•
	FortiCare Elite	•				
Base Services	FortiGuard Application Control					
	FortiCloud ZTNA Inline CASB Service ¹					
	Internet Service (SaaS) DB Updates					
	GeoIP DB Updates		included wit	h FortiCare Subsc	ription	
	Device/OS Detection Signatures					
	Trusted Certificate DB Updates					
	DDNS (v4/v6) Service					

 $^{\mathrm{1}}$ Available when running FortiOS 7.2



FortiGuard Bundles

FortiGuard Labs delivers a number of security intelligence services to augment the FortiGate firewall platform. You can easily optimize the protection capabilities of your FortiGate with one of these FortiGuard Bundles.

FortiCare Elite

FortiCare Elite services offers enhanced service-level agreements (SLAs) and accelerated issue resolution. This advanced support offering provides access to a dedicated support team. Single-touch ticket handling by the expert technical team streamlines resolution. This option also provides Extended End-of-Engineering-Support (EoE's) of 18 months for added flexibility and access to the new FortiCare Elite Portal. This intuitive portal provides a single unified view of device and security health.

Fortinet CSR Policy

Fortinet is committed to driving progress and sustainability for all through cybersecurity, with respect for human rights and ethical business practices, making possible a digital world you can always trust. You represent and warrant to Fortinet that you will not use Fortinet's products and services to engage in, or support in any way, violations or abuses of human rights, including those involving illegal censorship, surveillance, detention, or excessive use of force. Users of Fortinet products are required to comply with the Fortinet EULA and report any suspected violations of the EULA via the procedures outlined in the Fortinet Whistleblower Policy.

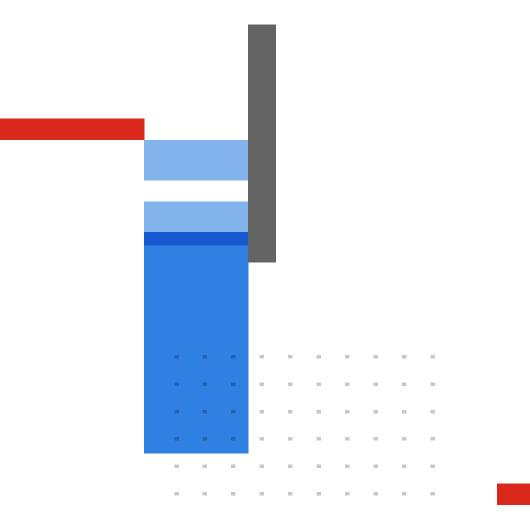


Ordering Information

Product	SKU	Description
FortiGate 80F	FG-80F	8 x GE RJ45 ports, 2 x RJ45/SFP shared media WAN ports.
FortiGate 81F	FG-81F	8 x GE RJ45 ports, 2 x RJ45/SFP shared media WAN ports, 128GB onboard storage.
FortiGate 80F-Bypass	FG-80F-Bypass	8 x GE RJ45 ports, 2 x RJ45/SFP shared media WAN ports, may be configured with 1 pair of LAN bypass.
FortiGate 80F-POE	FG-80F-POE	8 x GE PoE ports, 2 x RJ45/SFP shared media WAN ports
FortiGate 81F-POE	FG-81F-POE	8 x GE RJ45 PoE ports, 2 x RJ45/SFP shared media WAN ports, 128GB SSD.
FortiWiFi 80F-2R	FWF-80F-2R-[RC]	8 x GE RJ45 ports, 2 x RJ45/SFP shared media WAN ports, dual WiFi radio.
FortiWiFi 81F-2R	FWF-81F-2R-[RC]	8 x GE RJ45 ports, 2 x RJ45/SFP shared media WAN ports, dual WiFi radio, 128GB SSD.
FortiWiFi 81F-2R-POE	FWF-81F-2R-POE-[RC]	8 x GE RJ45 RJ45 PoE ports, 2 x RJ45/SFP shared media WAN ports, dual WiFi radio, 128GB SSD.
FortiWiFi-80F-2R-3G4G-DSL	FWF-80F-2R-3G4G-DSL-[RC]	8 x GE RJ45 Ports, 2 x GE RJ45 WAN Ports, dual WiFi radio, with embedded DSL and 3G/4G/LTE modules
FortiWiFi-81F-2R-3G4G-DSL	FWF-81F-2R-3G4G-DSL-[RC]	$8 \times GE$ RJ45 Ports, $2 \times GE$ RJ45 WAN Ports, dual WiFi radio, with embedded DSL and $3G/4G/LTE$ modules, 128GB SSD onboard storage.
FortiWiFi-81F-2R-3G4G-PoE	FWF-81F-2R-3G4G-PoE-[RC]	8 x GE RJ45 PoE/+ Ports, 2 x RJ45/SFP shared media WAN ports, dual WiFi radio, with embedded 3G/4G/LTE modules, 128GB SSD onboard storage.
Accessories	SKU	Description
AC Power Adaptor	SP-FG60E-PDC-5	Pack of 5 AC power adaptors for FG/FWF 60E/61E, 60F/61F, 80E/81E and 80F/81F.
AC Power Adaptor	SP-FWF80F-PDC-5	Pack of 5 AC power adaptors for FWF-80/81F-2R, power cable SP-FG60CPCOR-XX sold separately.
AC Power Adaptor	SP-FG80E-POE-PDC	AC power adaptor for FG-60E-POE, FG-80E-POE, FG-81E-POE, FG-80/81F-POE, FWF-81F-2R-POE power cable SP-FG60CPCOR-XX sold separately.
Rack Mount Tray	SP-RACKTRAY-02	Rack mount tray for all FortiGate E series and F series desktop models.
Wall Mount Kit	SP-FG60F-MOUNT-20	Pack of 20 wall mount kits for FG/FWF-40F series, FG/FWF-60F series, FG-80F, FG-81F and FG-80F-Bypass.
Transceivers	SKU	Description
1 GE SFP RJ45 Transceiver Module	FN-TRAN-GC	1 GE SFP RJ45 transceiver module for all systems with SFP and SFP/SFP+slots.
1 GE SFP SX Transceiver Module	FN-TRAN-SX	1 GE SFP SX transceiver module for all systems with SFP and SFP/SFP+ slots.
1 GE SFP LX Transceiver Module	FN-TRAN-LX	1 GE SFP LX transceiver module for all systems with SFP and SFP/SFP+ slots.
1GE SFP Transceiver, 90km range,	FR-TRAN-ZX	1G SFP transceivers, -40/85 degree C operation, 90km range for all systems with SFP Slots.

RC (regional code): A, B, D, E, F, I, J, N, P, S, V, and Y







www.fortinet.com

Copyright © 2022 Fortinet, Inc. All rights reserved. Fortinet*, FortiGate*, FortiGate*, FortiGate*, and FortiGate*, and certain other marks are registered trademarks of Fortinet, Inc., and other Fortinet names herein may also be registered and/or common law trademarks of Fortinet. All other product or company names may be trademarks of their respective owners. Performance and other metrics contained herein were attained in internal lab tests under ideal conditions, and actual performance and other results may vary. Network variables, different network environments and other conditions may affect performance results. Nothing herein represents any binding commitment by Fortinet, and Fortinet discislams all warranties, whether express or implied, except to the extent Fortinet enters a binding written contract, signed by Fortinets General Counsel, with a purchaser that expressly warrants that the identified product will perform according to certain expressly-identified performance metrics expressly identified in such binding written contract shall be binding on Fortinet. For absolute clarity, any such warranty will be limited to performance in the same ideal conditions as in Fortinets internal lab tests. Fortinet disclaims in full any covenants, representations, and guarantees pursuant hereto, whether express or implied. Fortinet reserves the right to change, modify, transfer, or otherwise revise this publication without notice, and the most current version of the publication shall be applicable.