Indoor Wi-Fi 6E 4x4:4 Access Point with 8.35 Gbps Data Rate





Benefits

Industry Leading Performance

Based on the latest Wi-Fi 6E standard it takes advantage of the 6 GHz band via three dedicated radios. Improve device performance, by enabling more simultaneous device connections with built-in 12 spatial streams (4x4:4 in 6GHz, 4x4:4 in 5GHz, 4x4:4 in 2.4GHz) MU-MIMO and OFDMA technology for a combined data rate of 8.35 Gbps.

Ultra-High Density

Provides exceptional end-user experience within stadiums, large public venues, convention centers and school auditoriums with the RUCKUS® Ultra-High-Density Technology Suite.

Converged Access Point

Eliminate siloed wireless networks with a unified platform that augments Wi-Fi with an onboard BLE/Zigbee radio with the option to integrate other wireless technologies via the USB port.

Multigigabit access speeds

Optimized multi-gigabit Wi-Fi performance delivered using a built-in 10GbE/5GbE/2.5GbE Ethernet port to connect to multi-gigabit switches and eliminate backhaul capacity bottlenecks.

Multiple management options

Manage the R760 with cloud¹, on premise physical/ virtual appliances and control auto-provisioning for faster deployment and seamless firmware upgrades

Enhanced Security

Enhanced securityThe latest Wi-Fi security standard with WPA3 and receive enhanced protection from man-in-the-middle attacks in the most secure way.

Better Mesh Networking

Minimize complexity by reducing expensive cabling with SmartMesh that dynamically creates self-forming, self-healing mesh networks.

More Than Wi-Fi

Support services beyond Wi-Fi with <u>RUCKUS IoT Suite</u>, Ruckus Analytics, <u>Cloudpath</u>* security and onboarding software, and <u>SPoT</u> Wi-Fi locationing engine. The RUCKUS R760 brings RUCKUS patented Wi-Fi optimization technology suite to the 6GHz band for organizations needing increased capacity and wider channels. The R760 takes advantage of the 6 GHz band via three dedicated radios. It is based on the latest Wi-Fi 6E standard, bridging the performance gap from 'gigabit' Wi-Fi to 'multi-gigabit' Wi-Fi in support of the insatiable demand for better and faster Wi-Fi. For organizations that will need more wireless capacity to grow.

The RUCKUS R760 is our highest capacity tri-band, tri-concurrent Wi-Fi 6E access point (AP) that supports 12 spatial streams (4x4:4 in 6GHz, 4x4:4 in 5GHz, 4x4:4 in 2.4GHz). The R760, with OFDMA, TWT and MU-MIMO capabilities, efficiently manages up to 1,536 client connections with increased capacity, improved coverage and performance in ultra-high dense environments. Furthermore, a 10 Gbps multi-gigabit Ethernet port mitigates backhaul capacity bottlenecks.

Additionally, the R760 has IoT onboard Zigbee/BLE and supports wireless standards beyond Wi-Fi in combination with the RUCKUS IoT Suite.

The R760 addresses the increasing client demands in transit hubs, auditoriums, stadiums, conference centers, and other highly trafficked indoor spaces. It is the perfect choice for data-intensive streaming multimedia applications like 4K video transmissions, while supporting latency sensitive voice and data applications with stringent quality-of-service requirements.

The R760 when paired with the RUCKUS Ultra-High-Density Technology Suite found only in the RUCKUS Wi-Fi portfolio, dramatically improves network performance through a combination of patented wireless innovations and learning algorithms that includes:

- Airtime Decongestion: Increases average network throughput in heavily congested environments
- · Transient Client Management: Reduces interference traffic from unconnected Wi-Fi devices
- BeamFlex® Antennas: Extended coverage and optimized throughput with patented multidirectional antennas and radio patterns

Whether you're deploying ten or ten thousand APs, the R760 is also easy to manage through our collection of on-premises or cloud-based management options¹.

¹ With future software release.

Indoor Wi-Fi 6E 4x4:4 Access Point with 8.35 Gbps Data Rate



Front view



Indoor Wi-Fi 6E 4x4:4 Access Point with 8.35 Gbps Data Rate

Access Point Antenna Pattern

RUCKUS' BeamFlex+ adaptive antennas allow the R760 AP to dynamically choose among a host of antenna patterns (over 4,000 possible combinations) in real-time to establish the best possible connection with every device. This leads to:

- · Better Wi-Fi coverage
- · Reduced RF interference

Traditional omni-directional antennas, found in generic access points, oversaturate the environment by needlessly radiating RF signals in all directions. In contrast, the RUCKUS BeamFlex+ adaptive antenna directs the radio signals per-device on a packet by-packet basis to optimize Wi-Fi coverage and capacity in real-time to support high device density environments. BeamFlex+ operates without the need for device feedback and hence can benefit even devices using legacy standards.

Figure 1. Example of BeamFlex+ pattern

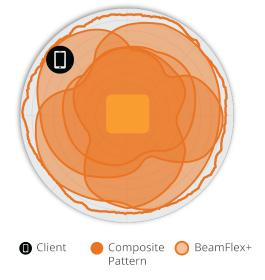


Figure 2. R760 2.4GHz Azimuth Antenna Patterns

Figure 3. R760 5GHz Azimuth Antenna Patterns



Figure 4. R760 6GHz Azimuth Antenna Patterns



Figure 5. R760 2.4GHz Elevation Antenna Patterns

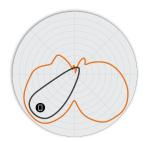


Figure 6. R760 5GHz Elevation Antenna Patterns

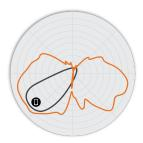
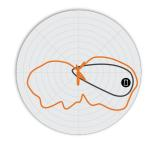


Figure 7. R760 6GHz Elevation Antenna Patterns



Note: The outer trace represents the composite RF footprint of all possible BeamFlex+ antenna patterns, while the inner trace represents one BeamFlex+ antenna pattern within the composite outer trace.

Indoor Wi-Fi 6E 4x4:4 Access Point with 8.35 Gbps Data Rate

WI-FI	
Wi-Fi Standards	IEEE 802/11a/b/g/n/ac/ax
Supported Rates	 802.11ax: 4 to 4804 Mbps 802.11ac: 6.5 to 1732 Mbps 802.11n: 6.5 to 600 Mbps 802.11a/g: 6 to 54 Mbps 802.11b: 1 to 11 Mbps
Supported Channels	2.4GHz: 1-13 5GHz: 36-64, 100-144, 149-165 6GHz: 1-233
MIMO	4x4 SU-MIMO 4x4 MU-MIMO
Radio Chains and Streams	• 4x4:4 (2.4/5/6GHz)
Channelization	• 20, 40, 80, 160/80+80MHz
Security	WPA-PSK, WPA2 AES, WPA3 SAE, WPA3 Enterprise, 802.11w, Dynamic PSK (DPSK), OWE WIPS/WIDS
Other Wi-Fi Features	WMM, Power Save, Tx Beamforming, LDPC, STBC, 802.11r/k/v MBO Hotspot 2.0 Captive Portal WISPr

RF	
Antenna Type	BeamFlex+ adaptive antennas with polarization diversity Adaptive antenna that provides 4,000+ unique antenna patterns per band
Antenna Gain (max)	Up to 4dBi
Peak Transmit Power (Tx port/ chain + Combining gain)	2.4GHz: 22dBm 5GHz: 22dBm 6GHz: 22dBm (subject to compliance limitations)
Frequency Bands	 ISM (2.4-2.484GHz) U-NII-1 (5.15-5.25GHz) U-NII-2A (5.25-5.35GHz) U-NII-2C (5.47-5.725GHz) U-NII-3 (5.725-5.85GHz) U-NII-5 (5.925-6.425GHz) U-NII-6 (6.425-6.525GHz) U-NII-7 (6.525-6.875GHz) U-NII-8 (6.875-7.125GHz)

2.4GHZ RE	2.4GHZ RECEIVE SENSITIVITY (dBm)						
HT20 HT40			VH	T20	VH	T40	
MCS0	MCS7	MCS0	MCS7	MCS0	MCS7	MCS0	MCS7
-98	-80	-95	-77	-98	-80	-95	-77
HE 20					HE	40	
MCS0	MCS7	MCS9	MCS11	MCS0	MCS7	MCS9	MCS11
-98	-80	-75	-69	-95	-77	-72	-66

5GHZ I	5GHZ RECEIVE SENSITIVITY (dBm)										
VHT20				VHT40			VHT80				
MCS0	MCS7	MCS8	MCS9	MCS0	MCS7	MCS8	MCS9	MCS0	MCS7	MCS8	MCS9
-96	-79	-75	-73	-93	-76	-72	-70	-90	-73	-69	-67
HE20					HE	40			HE	80	
MCS0	MCS7	MCS9	MCS11	MCS0	MCS7	MCS9	MCS11	MCS0	MCS7	MCS9	MCS11
-96	-79	-73	-68	-93	-76	-70	-65	-90	-73	-67	-63

6GHZ RECE	6GHZ RECEIVE SENSITIVITY (dBm)						
	HE	20			HE	:40	
MCS0	MCS7	MCS9	MCS11	MCS0	MCS7	MCS9	MCS11
-97	-80	-74	-69	-94	-77	-71	-66
	HE80				HE:	160	
MCS0	MCS7	MCS9	MCS11	MCS0	MCS7	MCS9	MCS11
-91	-74	-68	-62	-88	-71	-65	-59

2.4GHZ TX POWER TARGET (PER CHAIN)		
Rate	Pout (dBm)	
MCS0 HT20	22	
MCS7 HT20	17	
MCS8 VHT20	16.5	
MCS9 VHT40	16	
MCS11 HE40	14	

5GHZ TX POWER TARGET (PER CHAIN)		
Rate	Pout (dBm)	
MCS0, VHT20	22	
MCS7, VHT40, VHT80	18	
MCS9, VHT40, VHT80	16	
MCS11, HE20, HE40, HE80	13	

6GHZ TX POWER TARGET (PER CHAIN)		
Rate	Pout (dBm)	
MCS0, HE160	15.5	
MCS7, HE160	15.5	
MCS9, HE160	15.5	
MCS11, HE160	13	

Indoor Wi-Fi 6E 4x4:4 Access Point with 8.35 Gbps Data Rate

POWER CONSUMPTION				
Mode	Power Consumption	System Configuration	Wi-Fi Radios	
DC Power	38.3W	10Gbps Ethernet Enabled 1Gbps Ethernet Enabled USB Enabled (3W) Zigbee/BLE Enabled	2.4GHz (4x4) Tx 22dBm 5GHz (4x4) Tx 22dBm ² 5GHz / 6GHz (4x4) Tx 22dBm	
802.3bt5 PoH, uPoE	36.08W ²	 10Gbps Ethernet Enabled 1Gbps Ethernet Enabled USB Enabled (3W)² Zigbee/BLE Enabled 	2.4GHz (4x4) Tx 22dBm 5GHz (4x4) Tx 22dBm ² 5Ghz / 6Ghz (4x4) Tx 22dBm	
802.3at 2-5-6 Mode	25.5W	10Gbps Ethernet Enabled1Gbps Ethernet DisabledUSB Disabled (3W)Zigbee/BLE Disabled	2.4GHz (4x4) Tx 13dBm 5GHz (4x4) Tx 14dBm 6Ghz (4x4) TX 14dBm	
802.3at 2-5-5 Mode	25.5W	10Gbps Ethernet Enabled1Gbps Ethernet DisabledUSB Disabled (3W)Zigbee/BLE Disabled	2.4GHz (4x4) Tx 15dBm 5GHz (4x4) Tx 16dBm 5Ghz (4x4) Tx 15dBm	

PERFORMANCE AND CAPACITY		
Peak PHY Rates	2.4GHz: 1148 Mbps5GHz: 2400 Mbps6GHz: 4800 Mbps	
Client Capacity	Up to 1536 clients per AP	
SSID	Up to 36 per AP	

RUCKUS RADIO MANAGEMENT				
Antenna Optimization	BeamFlex+ Polarization Diversity with Maximal Ratio Combining (PD-MRC)			
Wi-Fi Channel Management	ChannelFly 2.0 Background Scan Based			
Client Density Management	 Adaptive Band Balancing Client Load Balancing Airtime Fairness Airtime-based WLAN Prioritization 			
Quality of Service	SmartCast ² QoS-based scheduling Directed Multicast L2/L3/L4 ACLs			
Mobility	SmartRoam			
Diagnostic Tools	Spectrum Analysis SpeedFlex			

NETWORKING	
Controller Platform Support	SmartZone Standalone Cloud (Future support)
IP	IPv4, IPv6, dual-stack
VLAN	802.1Q (1 per BSSID or dynamic per user based on RADIUS) VLAN Pooling Port-based
802.1x	Authenticator & Supplicant
Tunnel	L2TP, GRE, Soft-GRE
Policy Management Tools	 Application Recognition and Control Access Control Lists Device Fingerprinting Rate Limiting
IoT	Onboard

PHYSICAL INTERFACES	
Ethernet	One 10Gbps Ethernet port and one 1Gbps Ethernet port Power over Ethernet (802.3at/bt) with Category 6/6a cable LLDP
USB	• 1 USB 2.0 port, Type A

PHYSICAL CHARACTERISTICS	
Physical Size	 27.2cm (L), 24.3cm (W), 5.9cm (H) 10.7in (L) x 9.6in (W) x 2.3in (H)
Weight	1.79kg3.95lbs
Mounting	Wall, acoustic ceiling, desk Secure bracket (sold separately)
Physical Security	Hidden latching mechanism Safety Cable Bracket (902-0120-0000) (sold separately)
Operating Temperature	• -10°C (14°F) to 50°C (122°F)
Operating Humidity	Up to 95%, non-condensing

CERTIFICATIONS AND COMPLIANCE	
Wi-Fi Alliance ³	 Wi-Fi CERTIFIED[™] a, b, g, n, ac, 6, 6E Passpoint[®] R3, Vantage R2
Standards Compliance ⁴	IEC/EN/UL 60950-1 Safety IEC/EN/UL 62368-1 Safety EN 60601-1-2 Medical EN 61000-4-2/3/5 Immunity EN 50121-1 Railway EMC EN 50121-4 Railway Immunity IEC 61373 Railway Shock & Vibration UL 2043 Plenum EN 62311 Human Safety/RF Exposure WEEE & ROHS ISTA 2A Transportation

 $^{^{2}}$ To be available in subsequent release.

 $^{^{3}\ \}mathrm{For\ complete}$ list of WFA certifications, please see Wi-Fi Alliance website.

 $^{^{\}rm 4}$ For current certification status, please see price list.

Indoor Wi-Fi 6E 4x4:4 Access Point with 8.35 Gbps Data Rate

SOFTWARE AND SERVICES	
Location Based Services	• SPoT
Network Analytics	RUCKUS Analytics
Security and Policy	Cloudpath

ORDERING INFORMATION	
901-R760-XX00	802.11ax Tri-Radio (6GHz/5GHz/2.4GHz 4x4:4) Indoor AP, with support for Concurrent Tri-Band operation in 6GHz, 5GHz and 2.4GHz bands. (1x) 10Gbps PoE In port, (1x) 1 GbE port, USB 2.0, BeamFlex+, onboard IOT, PoE support. Includes adjustable acoustic drop ceiling bracket. Does not include power adapter or PoE injector. Includes Limited Lifetime Warranty.

See RUCKUS price list for country-specific ordering information. Warranty: Sold with a limited lifetime warranty. For details see: http://support.ruckuswireless.com/warranty.

OPTIONAL ACCESSORIES	
902-1180-XX00	Multigigabit PoE injector (2.5/5/10)-BaseT PoE port, 60W
902-0120-0000	Spare, Accessory Mounting Bracket
902-2171-XX00	Universal Power Adapter, 48V/50W (115/230VAC), with Power Cord

PLEASE NOTE: When ordering Indoor APs, you must specify the destination region by indicating -US, -WW, or -Z2 instead of XX. When ordering PoE injectors or power supplies, you must specify the destination region by indicating -US, -EU, -AU, -BR, -CN, -IN, -JP, -KR, -SA, -UK, or -UN instead of -XX. For access points, -Z2 applies to the following countries: Algeria, Egypt, Israel, Morocco, Tunisia, and Victory

About RUCKUS Networks

RUCKUS Networks builds and delivers purpose-driven networks that perform in the demanding environments of the industries we serve. Together with our network of trusted go-to-market partners, we empower our customers to deliver exceptional experiences to the guests, students, residents, citizens and employees who count on them.

www.ruckusnetworks.com

Visit our website or contact your local RUCKUS representative for more information.

© 2022 CommScope, Inc. All rights reserved.

All trademarks identified by ™ or * are trademarks or registered trademarks in the US and may be registered in other countries. All product names, trademarks and registered trademarks are property of their respective owners. This document is for planning purposes only and is not intended to modify or supplement any specifications or warranties relating to CommScope products or services.

