

Alcatel-Lucent OmniAccess Stellar AP1320

WLAN Access Points - Indoor 802.11 ax (Wi-Fi 6)

The <u>Alcatel-Lucent OmniAccess</u>[®] <u>Stellar AP1320</u> WLAN Access Points (APs) with 802.11ax technology enables faster speeds, more capacity, and efficient airtime allocation for clients on both 2.4Ghz and 5Ghz Wi-Fi bands. This enables APs to better serve a higher density of clients, deliver more capacity for bandwidth-hungry and latency-sensitive voice and video clients, and provide a dependable secure network for Internet of Things (IoT) devices while increasing their battery powered lifespan. The OmniAccess Stellar WLAN portfolio brings unparalleled experience for connectivity, coverage and performance for the modern IoT connected enterprise.



The 802.11ax high performance OmniAccess Stellar AP1320 series is designed to accommodate the diverse growing capacity needs of next generation

mobility and IoT-enabled networks. These APs are powered with four built-in radios, dual radios 2.4Ghz/5Ghz band serving high density Wi-Fi clients, one full band radio dedicated for scanning, which can inherently improve network security and Wi-Fi quality, and an integrated Bluetooth/Zigbee radio enabling location and building automation services. The OmniAccess Stellar AP1320 series supports a maximum aggregate data rate of 3Gbps (2.4Gbps in 5 GHz and 573Mbps in GHz). To support this higher capacity the access point is powered by a Multigig Ethernet uplink.

The OmniAccess Stellar AP1320 series supports all mandatory and several optional 802.11ax features, which include DL OFDMA with up to 37 RUs, UL OFDMA with up to 37 RUs, DL MU-MIMO, UL MU-MIMO, 1024-QAM modulation and more, making tomorrow's diverse digital workspaces highly reliable and efficient.

The OmniAccess Stellar AP1320 series features enhanced WLAN technology with RF Radio Dynamic Adjustment, a distributed control Wi-Fi architecture, secure network admission control with Unified Access, built-in application intelligence and analytics, this makes it it ideal for enterprises of all sizes that demand simple, secure and scalable wireless solution.

802.11 ax (Wi-Fi 6) high efficiency features

IEEE 802.11ax allows enterprises to deliver high performance wireless LAN services with increased throughput, enabling more clients in dense environments and bringing power efficiency to IoT devices, while it remains fully backward compatible with existing 802.11 a/b/g/n/ac deployments. The 802.11ax standard is a dramatic step forward in wireless LAN technology for all organizations. Some of the key 802.11ax features enabled on OmniAccess Stellar AP1320 series include:

- Orthogonal frequency division multiple access (OFDMA) enabling more clients to simultaneously operate in the same channel and thereby improving efficiency, latency, and throughput. OFDMA can concurrently address multiple clients in both directions downlink (DL) and uplink (UL), including full 37 OFDMA Resource Units (RUs). OFDMA is very effective in environments where there are many devices with short frames demanding lower latency.
- Multi-user multiple input, multiple output (MU-MIMO) allowing more data to be transferred at once and enables an access point to handle a larger number of concurrent clients. This capability was introduced with 802.11ac, but now with 802.11ax the multi-user performance can be concurrently delivered in both directions downlink (DL) and uplink (UL).
- 1024 quadrature amplitude modulation mode (1024-QAM) boosting peak data-rates by as much as 25 percent.
- BSS Coloring improves spatial reuse in dense environments by providing a mechanism for color coding different overlapping BSS's, allowing more simultaneous transmissions.
- Extended Range (ER) provides increased coverage in scenarios where receiving side encounters high path loss and channel delay spread, especially in outdoor environments.
- Target Wake Time (TWT) makes Wi-Fi CERTIFIED 6 devices more power efficient. This capability lets client devices sleep much longer, and wake up to less contention, extending the battery life of smart phones, IoT sensors, and other devices.
- Transmit beamforming improves signal power resulting in significantly higher rates at a given range.

Deliver enterprise grade security and scale with simplicity

The OmniAccess Stellar AP1320 series enables a visionary distributed Wi-Fi architecture with centralized management and policy control. This enforces security at every step starting at the network edge, and allowing unparalleled scale in network capacity. This architecture is vital for enabling the next generation of digital enterprise that demands business agility, seamless mobility and secure IoT-enabled infrastructure empowering business transformation through continuous innovation.

The OmniAccess Stellar AP1320 series provides enhanced security with WPA3, a new security standard for enterprise and public networks, improving Wi-Fi security by using advanced security algorithms and stronger ciphers in enterprises including the 192-bit security suite. Public spaces which provide open non-protected access, can now provide encryption and privacy using OmniAccess Stellar, which supports a new security standard Wi-Fi Enhanced Open based on Opportunistic Wireless Encryption (OWE).*

The access points can be deployed in three different modes, all through a single version of software simplifying IT operations.

For mid to large scale enterprises, **Alcatel-Lucent OmniVista® Network Management System** provides secure plug-and-play APs for large scale deployment, with user friendly workflows for wireless services and unified access for end-to-end security. It comes with integrated unified policy authentication manager (UPAM) which helps define authentication strategy and policy enforcement for employees, guest management and BYOD devices. The OmniAccess Stellar AP1320 series has built-in DPI technology providing real-time Application Monitoring and enforcement capabilities. The network administrator can obtain a comprehensive view of

* The hardware is ready, and will be supported in a future software update.

applications running in the network and apply adequate controls to optimize the performance of the network for business-critical applications. OmniVista provides advanced options for RF management, wIDS/wIPS for intrusion detection and prevention, and heatmaps for WLAN site planning. To further simplify IT, the APs can be managed as one or more access point groups (a logical grouping of one or more access points).

Cloud enabled with OmniVista Cirrus Network Management as a Service

The OmniAccess Stellar AP1320 series can be managed by the OmniVista Cirrus cloud platform. OmniVista Cirrus powers a secure, resilient and scalable cloud-based network management platform. It offers hassle-free network deployment and easy service rollout with advanced analytics for smarter decision making. OmniVista Cirrus also offers IT-friendly unified access with secure authentication and policy enforcement for users and devices.

On-premises deployment with OmniVista 2500 Network Management System (NMS)

The OmniAccess Stellar AP1320 series can be managed on-premises from the OmniVista 2500 NMS.

For small to medium size enterprises, **Wi-Fi Express provides secure web managed (HTTPS)** cluster deployment.

The OmniAccess Stellar AP1320 series by default can operate in a cluster architecture to provide simplified plugand-play deployment. The AP cluster is an autonomous system that consists of a group of OmniAccess Stellar APs which is managed by one AP that is elected as the primary virtual manager. One AP cluster supports up to 256 APs.

The AP cluster architecture ensures simplified and quick deployment. Once the first AP is configured using the configuration wizard, the remaining APs in the network will come up automatically with an updated configuration. This ensures the whole network is up and functional within a few minutes.

The OmniAccess Stellar AP1320 series also supports secure zero-touch provisioning with Alcatel-Lucent OXO Connect R2 which provides a mechanism by which all APs in a cluster will obtain bootstrap data securely from an on-premises OXO Connect.

The W-Fi Express mode supports role-based management access to the AP cluster which includes Admin, Viewer and GuestOperator access. GuestOperator access simplifies guest account creation and management, and can be used by any non-IT person such as a front desk worker or receptionist. The OmniAccess Stellar AP1320 series also supports a built-in customizable captive portal which enables customers to offer secure and seamless guest access experience.

Quality of service for unified communication apps

The OmniAccess Stellar AP1320 series supports fine-tuned, quality of service (QoS) parameters to differentiate and provide appropriate QoS for each application such as voice, video and desktop sharing. Application aware RF scanning avoids interruption of real-time applications.

RF management

Radio Dynamic Adjustment (RDA) technology automatically assigns channels and power settings, provides DFS/ TPC, and ensures that APs stay clear of all radio frequency interference (RFI) sources to deliver reliable, highperformance WLAN. The OmniAccess Stellar AP1320 series can be configured to provide part-time or dedicated scanning for spectrum analysis and wireless intrusion protection.

Product specifications

Feature	Description
Radio Specification	 AP type: Indoor, integrated four radios Dual Radio, 5 GHz 802,11ax 4x44 and 2.4 GHz 802,11ax 2x22 S GHz: 4x44 up to 2,4Gbps wireless data rate to individual 2SS HE80 802,11ax client devices. 2.4 GHz: 2x22; up to 573Mbps wireless data rate to individual 2SS HE40 802,11ax client devices. Supported frequency bands (country-specific restrictions apply): 2,400 to 2,4835 GHz 5,150 to 5,250 GHz 5,270 to 5,725 GHz 5,272 to 5,850 GHz Avainum fuggregate, conducted tota) transmit power (limited by local regulatory requirements): 7,148 mon 2,4GHz (1848m per chain) DFA (Dynamic Frequency AddB per chain) DFA (Dynamic Frequency AddB per chain) DFA (Dynamic Frequency Adjustment) optimizes available channels and provides proper transmission power Short guard interval for 20-MHz, 40-MHz, 80-MHz, and 160(80-80)-MHz channels Transmit beamforming (TxBF) for increased signal reliability and range 802,111/x packet aggregation: Aggregated Mac Protocol Data Unit (A-MPDU), Aggregated Mac Service Data Unit (A-MSDU) Supported data rates (Mbps): a02,111/z (5,1); 1, 2, 5, 11 802,111/z (5,1); 2, 13, 18, 24, 64, 8, 54 802,111/z (5,1); 2, 13, 12, 45, 48, 54 802,111/z (5Hz); 6, 5 to 300 (MCS0 to MCS15, HT20 to HT40) 802,111/z (5Hz); 6, 5 to 500 (MCS0 to MCS11, NSS = 1 to 2, HE20 to HE40) 802,111/z (5Hz); 6, 5 to 500 (MCS0 to MCS11, NSS = 1 to 4, HE20 to HE80; NSS=2, VHT160(80+80)) 802,111az; BPSK, QPSK, 16-QAM, 64-QAM, 256-QAM 802,111az; MSK, QPSK, 16-QAM, 64-QAM,
Interfaces	1x 10BASE-Te/100BASE-TX/1000BASE-T/2500BASE-T IEEE 802.3 compliant autosensing

- 1x 10BASE-Te/100BASE-TX/1000BASE-T/2500BASE-T IEEE 802.3 compliant autosensing (RJ-45) port, ENET0, Power over Ethernet (PoE) 802.3at compliant, 802.3az Energy Efficient Ethernet (EEE)
- 1x 10/100/1000 BASE-T IEEE 802.3 compliant auto-sensing (RJ-45) port, ENET1, Power over Ethernet (PoE) 802.3at compliant, 802.3az Energy Efficient Ethernet (EEE)
- 1x USB 2.0 Type A (5V, 500mA)
- Reset button: Factory reset

Feature	Description		
Visual Indicators (Tri-color LED)	 For system and radio status Red flashing: System abnormal, link down Red light: System startup Red and blue rotate flashing: System running, OS upgrading Blue light: System running, dual bands working Green flashing: System running, no SSID created Green light: System running, single band working Red, blue and green rotate flashing System running, use for location of an AP 		
Security	 Integrated Trusted Platform Module (TPM 2.0) for secure storage of credentials and keys 802.11i, WPA2, WPA3, Enterprise with CNSA Option, Personal (SAE), Enhanced Open (OWE) 802.1X WEP, Advanced Encryption Standard (AES), Temporal Key Integrity Protocol (TKIP) Firewall: ACL, wIPS/wIDS and DPI application policy enforcement with OmniVista Portal page authentication 		
Antenna	 AP1321: 2×2:2 @ 2.4GHz, 4x4:4 @ 5GHz Integrated omni-directional antennas with maximum antenna gain of 3.5dBi in 2.4 GHz and 3.7dBi in 5 GHz AP1322: 2×2:2 @ 2.4GHz, 4x4:4 @ 5GHz 4 RP-SMA female external antenna connectors ANT0-ANT1 are dual band antenna connectors, ANT2-ANT3 are 5GHz antenna connectors 		
Receive sensitivity (per chain)	1 Mbps 11 Mbps 6 Mbps 54 Mbps HT20(MCS 0/8) HT20(MCS 7/15) HT40(MCS 0/8) HT40(MCS 7/15) VHT20(MCS 0) VHT20(MCS 0) VHT20(MCS 8) VHT40(MCS 9) VHT40(MCS 9) VHT80(MCS0) VHT80(MCS0) HE20(MC11) HE40(MC11) HE80(MC0) HE80(MC11)	2.4 GHz -99 -90 -93 -77 -93 -76 -91 -74 -93 -72 -91 -68	5 GHz -93 -77 -93 -74 -90 -71 -90 -71 -93 -70 -90 -66 -87 -62 -93 -65 -91 -62 -91 -62 -88 -91
Maximum Transmit power (per chain)	1 Mbps 11 Mbps 6 Mbps 54 Mbps HT20(MCS 0/8) HT20(MCS 0/8) HT40(MCS 7/15) VHT20(MCS 0) VHT20(MCS 0) VHT20(MCS 0) VHT40(MCS 9) VHT40(MCS 9) VHT80(MCS9) HE40 (MCS11) HE80 (MCS11)	2.4 GHz 18 dBm 18 dBm 17 dBm 16 dBm 17 dBm 14 dBm 17 dBm 14 dBm 17 dBm 14 dBm 17 dBm 14 dBm	5 GHz 18 dBm 16 dBm 17 dBm 15 dBm 17 dBm 15 dBm 17 dBm 15 dBm 17 dBm 15 dBm 17 dBm 15 dBm 13 dBm 13 dBm

Note: Maximum transmit power is limited by local regulatory settings.

Feature	Description
Power	 Supports direct DC power and Power over Ethernet (PoE) When both power sources are available, DC power takes priority over PoE Direct DC source: 48 V DC nominal, +/- 5% Power over Ethernet (PoE): IEEE 802.3af/at compliant source Maximum (worst case) power consumption: 24.8W (input IEEE 802.3at POE); Unrestricted functionality 11W (input IEEE 802.3at POE); The USB port is disabled, and both Wi-Fi radios will operate in 2x2:2 mode Maximum power consumption in idle mode: 9W
Mounting	Ceiling/wall mounting (Mount kit needs to be ordered separately)
Environmental	 Operating: Temperature: 0°C to 50°C (-32°F to +122°F) Humidity: 5% to 95% non-condensing Storage and transportation: Temperature: -40°C to +70°C (-40°F to +158°F)
Dimensions/Weight	 Single AP excluding packing box and accessories: 180mm (W) x 180mm (D) x 36mm (H) - 7.08" (W) x 7.08" (D) x 1.41" (H) 751g/1.66lb Single AP including packing box and accessories: 228mm (W) x 198mm (D) x 66mm (H) - 8.97" (W) x 7.79" (D) x 2.59" (H) 978g/2.16lb
Reliability	• MTBF: 1,104,490h (126.08 years) at +25°C operating temperature
Capacity	Up to 16 SSID per radio (total 32 SSID)Support for up to 1024 associated client devices
Software feature	 Up to 4K APs when managed by OV2500. No limit on number of AP groups Up to 255 APs per web managed (HTTP/ HTTPS) cluster Auto transmit power control Bandwidth control per SSID L2 roaming L3 roaming with OmniVista 2500 Captive portal (Internal/External) Guest self-registration optional SMS notification) with OmniVista 2500 Internal user database RADIUS client Guest social-login with OmniVista 2500 EDAP/AD proxy authentication with OmniVista 2500 UDAP/AD proxy authentication with OmniVista 2500 UDAP/AD proxy authentication with OmniVista 2500 Wireless QoS Band steering Client smart load balance Client sticky avoidance User behavior tracking White/black list Zero-touch provisioning (ZTP) NTP Client ACL DHCP/DNS/NAT Wireless Bridge Rogue AP location and containment Dedicated Scanning AP System log report SSNMPv2, SNMPv3 Wireless atck detection with OmniVista 2500 Stanley Healthcare/Aeroscout RTLS support

Feature	Description
IEEE standard	 IEEE 802.11a/b/g/n/ac/ax IEEE 802.11e WMM, U-APSD IEEE 802.11h, 802.11i, 802.11e QoS IEEE 802.1Q (VLAN Tagging) 802.11k Radio Resource Management 802.11v BSS Transition Management 802.11r Fast roaming 802.11w Protected Management Frame
Regulatory & certification	 CB Scheme Safety, cTUVus Wi-Fi CERTIFIED Wi-Fi 6, Enhanced Open[™], Passpoint®, Agile Multiband (MBO) FCC CE Marked EN 60601-1-1 & EN 60601-1-2 Bluetooth SIG RoHS, REACH, WEEE EMI and susceptibility (Class B) 2014/35/EU Low Voltage Directive 2014/35/EU Low Voltage Directive 2011/65/EU ROHS Directive 2014/53/EU Radio Equipment Directive EN 55032 IEC/EN 60950 EN 300 328 EN 301 489-1 EN 301 489-17 Common Criteria/EAL2 UL2043 plenum rating

Ordering information

Access Points	Description
OAW-AP1321-RW	OmniAccess Stellar AP1321. Wi-Fi 6 Indoor AP with four radios – Dual radio 5GHz 4x4:4 / 2.4GHz 2x2:2, dedicated scanning radio, and integrated BLE/Zigbee radio. Integrated Omni Directional antenna, interfaces 2.5GbE RJ-45, 1GbE RJ-45, USB, 48V DC Power. AP mount kit to be ordered separate-ly. Unrestricted Regulatory Domain: Not for use in US, Egypt, Japan
OAW-AP1321-ME	OmniAccess Stellar AP1321. Wi-Fi 6 Indoor AP with four radios – Dual radio 5GHz 4x4:4 / 2.4GHz 2x2:2, dedicated scanning radio, and integrated BLE/Zigbee radio. Integrated Omni Directional antenna, interfaces 2.5GbE RJ-45, 1GbE RJ-45, USB, 48V DC Power. AP mount kit to be ordered separate-ly. Restricted Regulatory Domain: Egypt, Israel
OAW-AP1321-US	OmniAccess Stellar AP1321. Wi-Fi 6 Indoor AP with four radios – Dual radio 5GHz 4x4:4 / 2.4GHz 2x2:2, dedicated scanning radio, and integrated BLE/Zigbee radio. Integrated Omni Directional antenna, interfaces 2.5GbE RJ-45, 1GbE RJ-45, USB, 48V DC Power. AP mount kit to be ordered separate-ly. Restricted Regulatory Domain: US
OAW-AP1322-RW	OmniAccess Stellar AP1322. Wi-Fi 6 Indoor AP with four radios – Dual radio 5GHz 4x4:4 / 2.4GHz 2x2:2, dedicated scanning radio, and integrated BLE/Zigbee radio. Interfaces 2.5GbE RJ-45, 1GbE RJ-45, USB, 48V DC Power & 6x antenna connectors. AP mount kit and antennas to be ordered separate-ly. Unrestricted Regulatory Domain: Not for use in US, Egypt, Japan
OAW-AP1322-ME	OmniAccess Stellar AP1322. Wi-Fi 6 Indoor AP with four radios – Dual radio 5GHz 4x4:4 / 2.4GHz 2x2:2, dedicated scanning radio, and integrated BLE/Zigbee radio. Interfaces 2.5GbE RJ-45, 1GbE RJ-45, USB, 48V DC Power & 6x antenna connectors. AP mount kit and antennas to be ordered separate-ly. Restricted Regulatory Domain: Egypt, Israel
OAW-AP1322-US	OmniAccess Stellar AP1322. Wi-Fi 6 Indoor AP with four radios – Dual radio 5GHz 4x4:4 / 2.4GHz 2x2:2, dedicated scanning radio, and integrated BLE/Zigbee radio. Interfaces 2.5GbE RJ-45, 1GbE RJ-45, USB, 48V DC Power & 6x antenna connectors. AP mount kit and antennas to be ordered separate-ly. Restricted Regulatory Domain: US

Description
Mounting kit, (Type B19/16 and B215/16) for T shaped spare ceiling rail mounting. Applicable for OmniAccess Stellar Indoor 1101, 12xx and 13xx series.
Mounting kit, Type A wall mount and ceiling mount with screws. Applicable for OmniAccess Stellar Indoor 1101, 12xx and 13xx series.
Mounting kit, Type C1 (Open Silhouette) and C2 Flanged Interlude), for other shaped ceiling rail mounting. Applicable for OmniAccess Stellar Indoor 1101, 12xx and 13xx series.
1-Port IEEE 802.3at PoE Midspan. Port speed 2.5GbE and 10/100/1000 Mbps and PoE power 30W. No power cord included. Please order PWR-CORD-XX for country specific power cord.
1-Port IEEE 802.3at PoE Midspan. Port speed 10/100/1000M PoE power 30W. No power cord included. Please order PWR-CORD-XX for country specific power cord.
48V/30W AC-to-DC Power Adapter with Type A DC plug 2.1*5.5*9.5mm circular, straight. Please order PWR-CORD-XX for country specific power cord.
Dual band 2.4/5GHz, 1-element, direct mount, omni-directional antenna, 6dBi 4x)
Dual band 2.4/5GHz, 4-element, Ceiling-mount, Downtilt omni-directional antenna, >5dBi 1x) includes 4* 30-35in RF cable
Single band 5GHz, 4-element, Wall-mount, sector antenna, 13dBi, H-Plane 37°, E-Plane 37°, includes 4* 30-35in RF cable (SMAJ/ RPSMA-J), includes mount
Dual band 2.4/5GHz, 4-element, Wall-mount, sector antenna, >5dBi, 60Hx60V 1x) includes 4* 30-35in RF cable
Dual band 2.4/5GHz, 4-element, Wall-mount, sector antenna, 5dBi, H-Plane 120°, E-Plane 70°, includes 4* 30-35in RF cable (SMAJ/ RPSMA-J), includes mount

Warranty

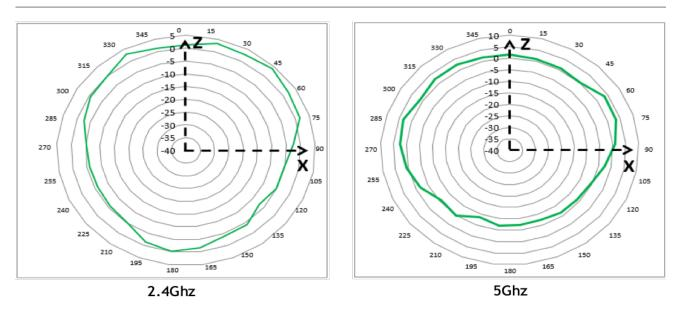
OmniAccess Stellar Access Points come with Hardware Limited Lifetime Warranty (HLLW).

Services and support

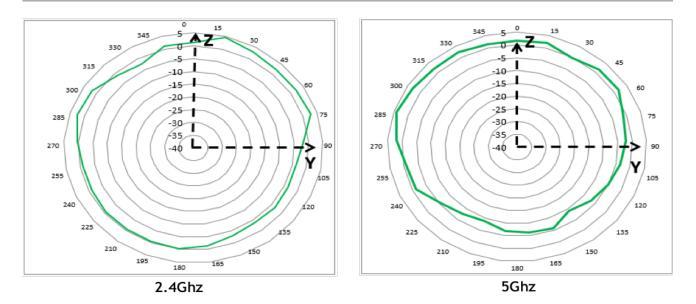
OmniAccess Stellar Access Points include 1 year of complementary SUPPORT Software for partners. For more information about our Professional services, Support services, and Managed services, please go to:

http://enterprise.alcatel-lucent.com/?services=EnterpriseServices&page=directory

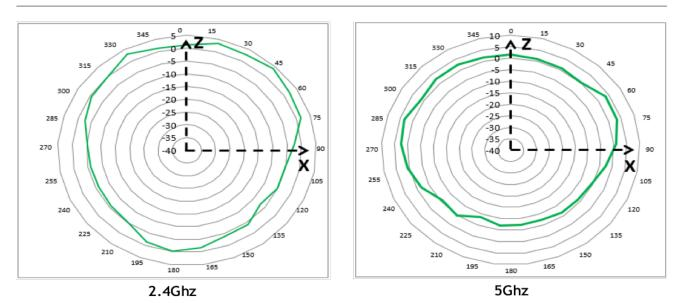
Figure 1. OmniAccess AP1321 antenna pattern plots Horizontal or Azimuth plane (top view)



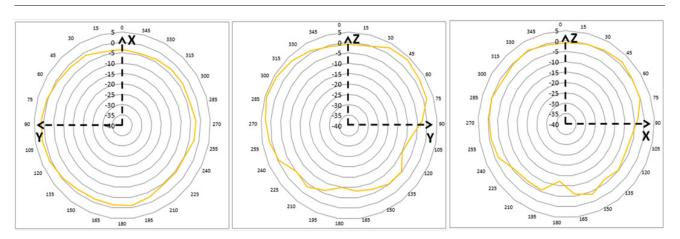
Elevation plane (side view, 0 degrees angle)



Elevation plane (side view, 90 degrees angle)



BLE radiation pattern



www.al-enterprise.com The Alcatel-Lucent name and logo are trademarks of Nokia used under license by ALE. To view other trademarks used by affiliated companies of ALE Holding, visit: <u>www.al-enterprise.</u> <u>com/en/legal/trademarks-copyright</u> All other trademarks are the property of their respective owners. The information presented is subject to change without notice. Neither ALE Holding nor any of its affiliates assumes any responsibility for inaccuracies contained herein. © Copyright 2022 ALE International, ALE USA Inc. All rights reserved in all countries. MPR00413523EN (October 2022)

